Sanitary Sewer Overflow Response For Property Managers

Madeline Cullison

Environmental Specialist

Environmental Management / Public Works


Environmental Management

Who We Are

What We Do

MS4 – Municipal Separate Storm Sewer System





MS4 – Municipal Separate Storm Sewer System





Sanitary Sewer Overflows (SSOs)





What are SSOs?

What causes SSOs?

Stormwater Pollution Control Ordinance

Section 3.03 Specific Requirements for Land/Property Owners and Occupants

A. Sanitary sewer overflows shall be prevented. All sanitary sewer overflows shall be reported to the City of Arlington as soon as the owner, occupant, or person otherwise having control of the sanitary sewer becomes aware of the overflow and to the appropriate federal and state agencies within 24 hours. If a sanitary sewer overflow enters the MS4, the owner, occupant, or person otherwise having control of the sanitary sewer shall remove all sewage and sewage contaminated water from the MS4.

Stormwater Pollution Control Ordinance

Section 3.03 Specific Requirements for Land/Property Owners and Occupants

Sanitary sewer overflows shall be prevented.

SSOs Shall Be Prevented

• Education

- Wipes, paper towels, diapers
- Fats, oils, and greases

Maintenance

- Periodic hydro-jetting
- Camera lines to check for blockages

Stormwater Pollution Control Ordinance

Section 3.03 Specific Requirements for Land/Property Owners and Occupants

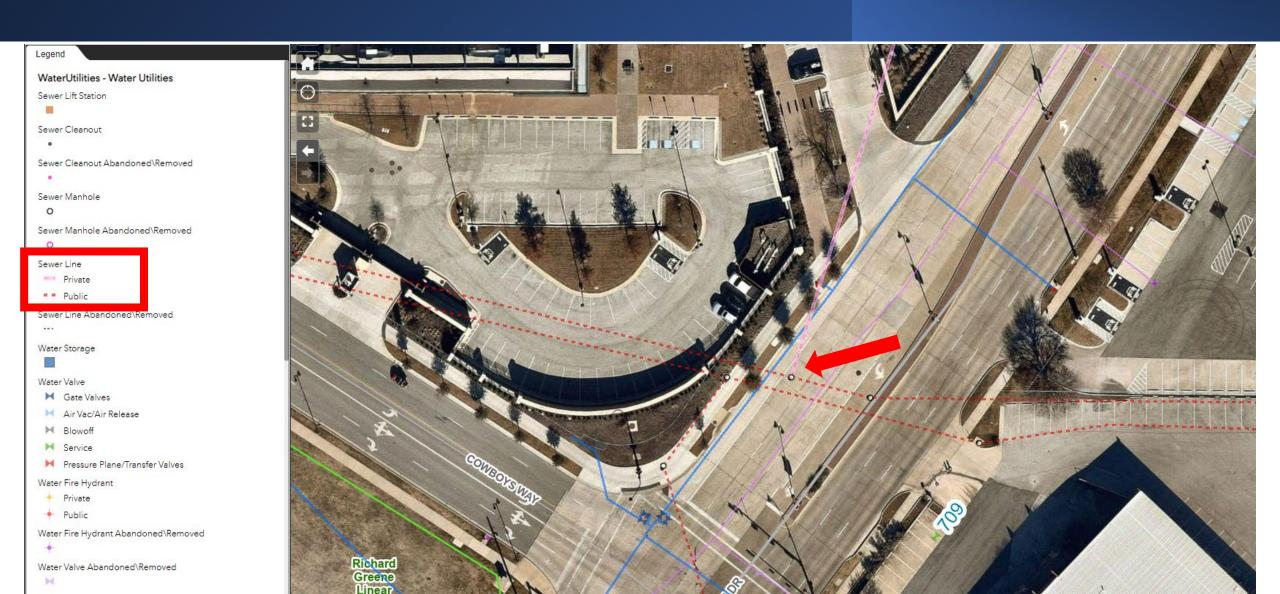
A. All sanitary sewer overflows shall be reported to the City of Arlington as soon as the owner, occupant, or person otherwise having control of the sanitary sewer becomes aware of the overflow and

SSOs Shall Be Reported

City of Arlington Action Center: 817-459-6777


• 24 Hour Emergency Service: 817-459-5900

Public vs Private – Not Always Simple



Stop the Flow

- Call maintenance staff or plumber
- Clear any blockages
- Fix broken lines



Stormwater Pollution Control Ordinance

Section 3.03 Specific Requirements for Land/Property Owners and Occupants

Α.


If a sanitary sewer

overflow enters the MS4, the owner, occupant, or person otherwise having control of the sanitary sewer shall remove all sewage and sewage contaminated water from the MS4.

Prevent Discharges to Storm Drainage

- Reduce water usage
- Turn off water
 - Case-by-case basis
- Berm the flow
 - Do not block storm drains
 - Avoid public health hazards

Prevent Discharges to Storm Drainage



Clean and Sanitize

- Collect and properly dispose of any solids
- Do not wash waste into storm drains
 - This will result in further enforcement
- Sanitize affected areas
 - Spritz a diluted bleach solution 10%
 - Do not use bleach for natural areas
 - We do not recommend lime
- Remediate

Removing Solids





Remediation

- Call hazardous response / environmental cleanup contractor
- Vacuum out sewage and contaminated water
 - Contact Water Utilities if pumping into sanitary sewer
 - Vacuum truck to haul and dispose of waste

Steps to Take:

1. Notify the City

2. Stop the Flow

3. Remediate any Impacts

Resources

• www.defendyourdrainsnorthtexas.org

• Bonus: Pet Waste resources



24 Hour Emergency Service: 817-459-5900

City of Arlington Action Center: 817-459-6777